### **AIA Connect**

# Group Insurance (Employee Benefits) Account



#### **Contents**

Please tap	the t	page	you	would	like	to view	<b>/</b> :
------------	-------	------	-----	-------	------	---------	------------

N	lew	user	regi	strat	ion	and	logi	n
1		usei	ı egi	Suai		anu	logi	

Register an account in AIA Connect	3
Log in to AIA Connect	7
Link "Group Insurance (Employee Benefits) account" to AIA Connect	15
Unlink an account	24

Note: Switching the Group Insurance (Employee Benefits) account (from employer A to employer B) involves <u>unlinking the old group insurance account (page 24)</u> and then <u>linking the new account (page 15)</u>. For assistance, please call our hotline at (852) 2200 6333 (Hong Kong) / 0800516 (Macau).

Log in to AIA Connect

#### Register an account in AIA Connect

Scan the QR code or tap the links below to download



or







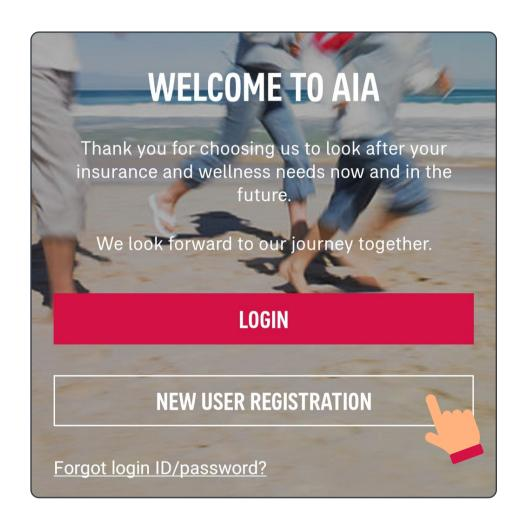
AppGallery: HK and Macau users

Log in to AIA Connect

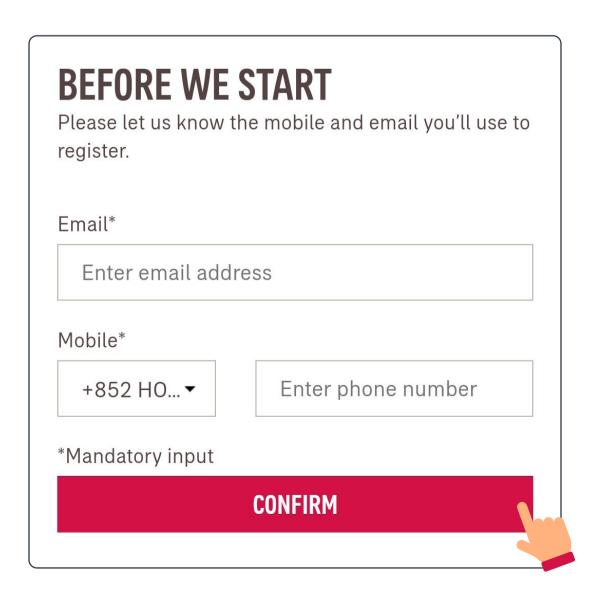
### Register an account in AIA Connect

Open the AIA Connect mobile app, then select "New user registration" on the title page.





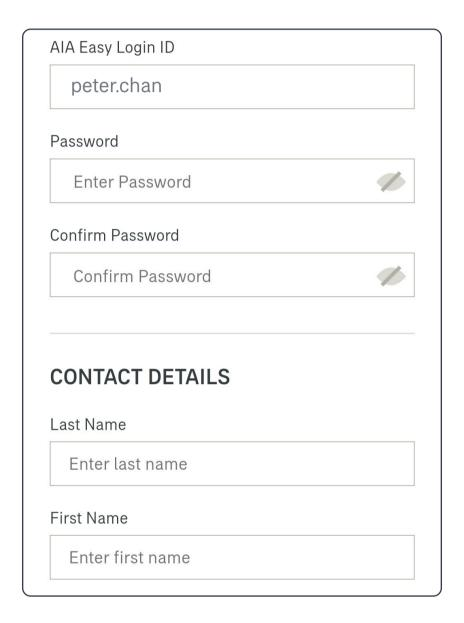
Enter the email address and mobile phone number you will use to register, then select "Confirm".



Log in to AIA Connect

#### Register an account in AIA Connect

Fill out the registration form including your AIA Easy Login ID, password and personal information. Read and accept the terms and conditions, then select "Submit".



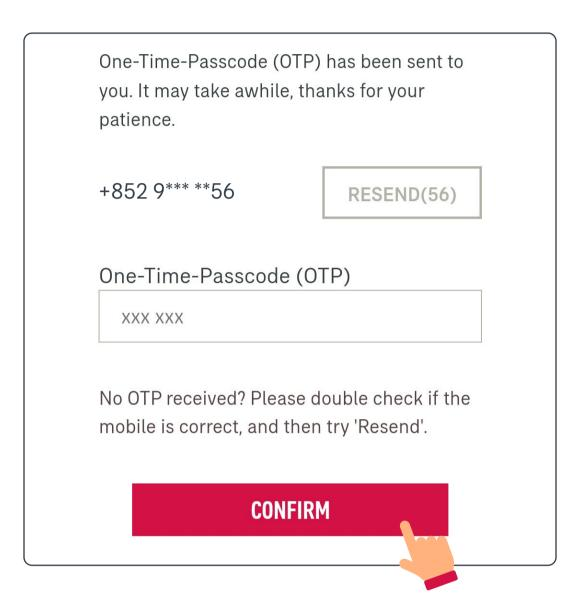


By pressing the submit button below, you confirm that you have read and understood, and you agree with the Terms of Use and AIA Personal Information Collection Statement Pertaining to Potential Customer's Sign Up for User Account. Direct promotional and marketing materials We would like to obtain your consent for sending the latest AIA promotions or offers to you. If you do not agree to doing so, please uncheck the box below. I agree with the provision, use and transfer of my personal data for direct marketing purposes in accordance with AIA Personal Information Collections Statement Pertaining to Potential Customer's Sign Up for User Account. **SUBMIT** CANCEL

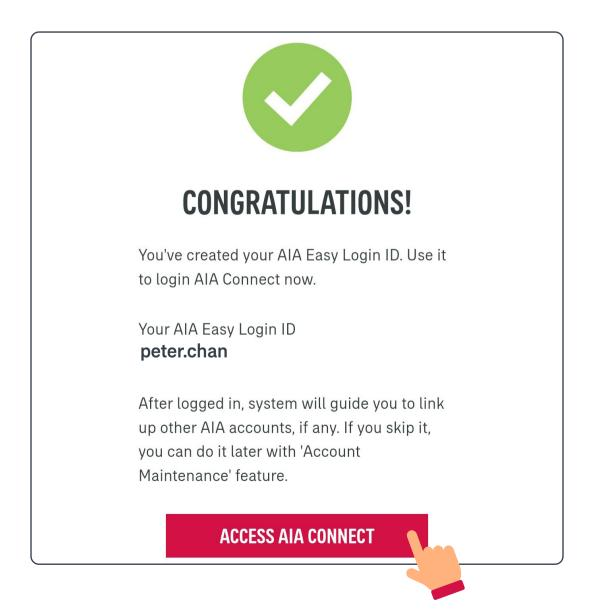
Log in to AIA Connect

### Register an account in AIA Connect

Enter the One-Time-Passcode (OTP) you received via SMS, then select "Confirm".



You may log in to AIA Connect with your AIA Easy Login ID and password now

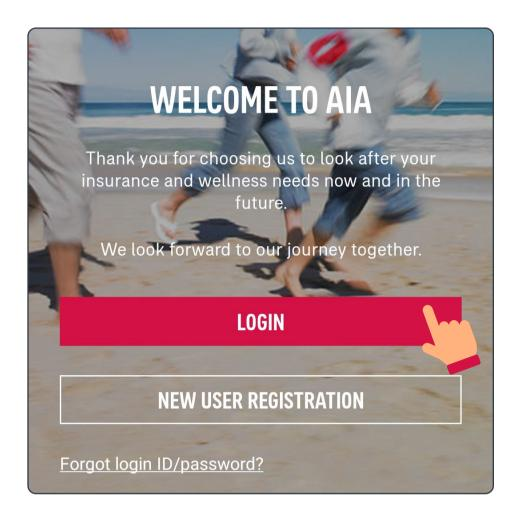


**Log in to AIA Connect** 

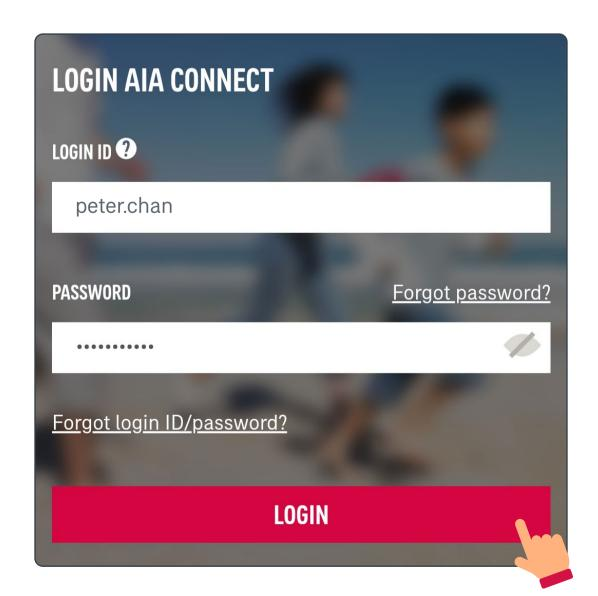
### Log in to AIA Connect

Open the AIA Connect mobile app, then select "Login" on the title page.





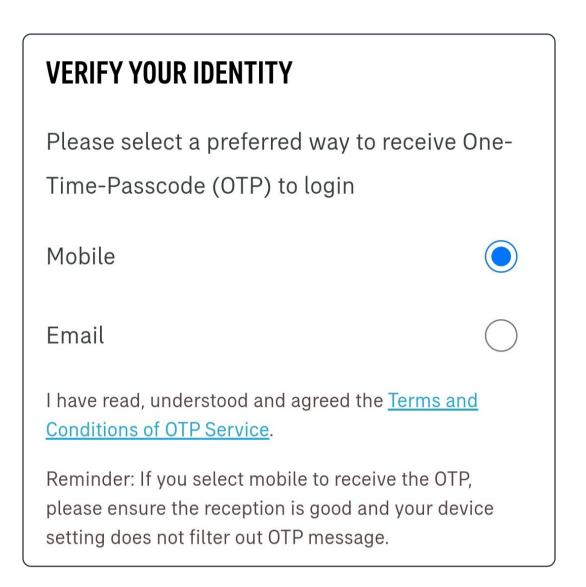
2/9 Enter your login ID and password



**Log in to AIA Connect** 

### Log in to AIA Connect

Select a way to receive your One-Time-Passcode (OTP)



Enter the OTP you received via SMS or email

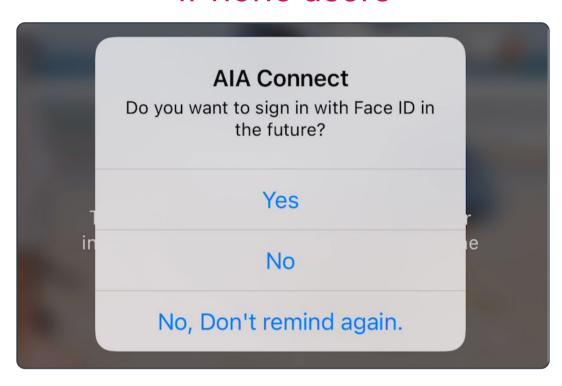
VERIFY YOUR IDENTITY
One-Time-Passcode (OTP) has been sent.
Mobile +852 91** **56
One-Time-Passcode (OTP)
xxx xxx
No OTP received? Resend
Reminder: If you still failed to receive the OTP after click "resend", as an alternative, we suggest you to retry using email. Click "cancel" to re-login and select email to proceed.

**Log in to AIA Connect** 

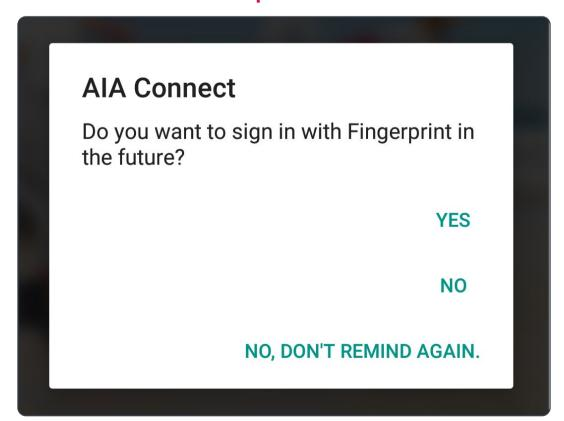
### Log in to AIA Connect

Select "Yes" if you wish to log in with Face ID, Touch ID or fingerprint authentication; if not, please skip step 6.

#### iPhone users




#### Android phone users

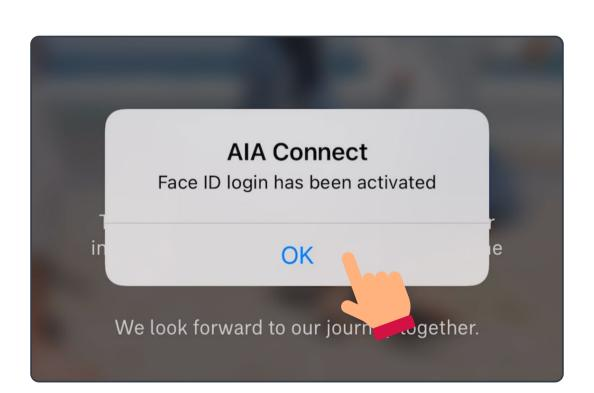


**Log in to AIA Connect** 

#### Log in to AIA Connect

iPhone users can follow the instructions to activate biometrics login by Face ID or Touch ID




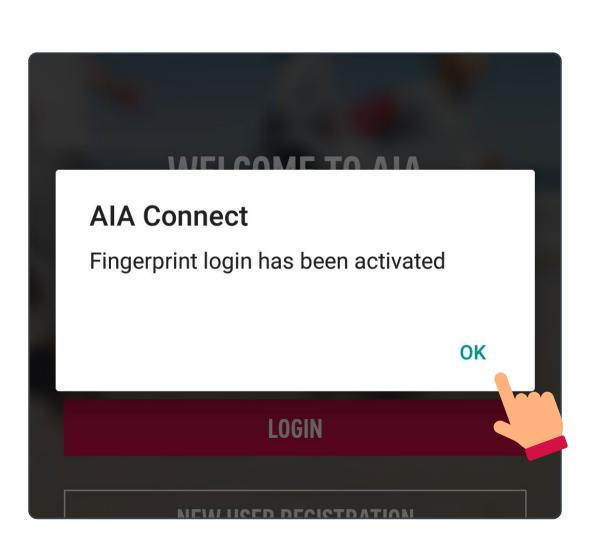


**Log in to AIA Connect** 

### Log in to AIA Connect

Android phone users can follow the (Cont.) instructions to activate fingerprint login

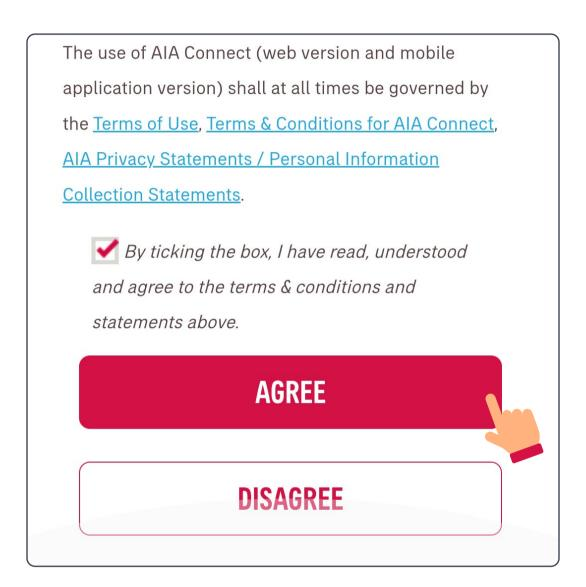




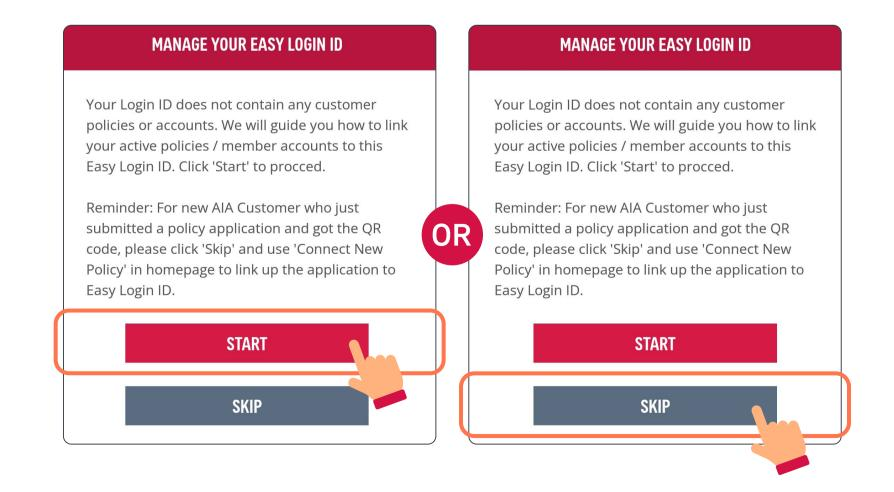
Log in to AIA Connect

#### Log in to AIA Connect

Upon successful login, please read and agree with the terms and conditions.



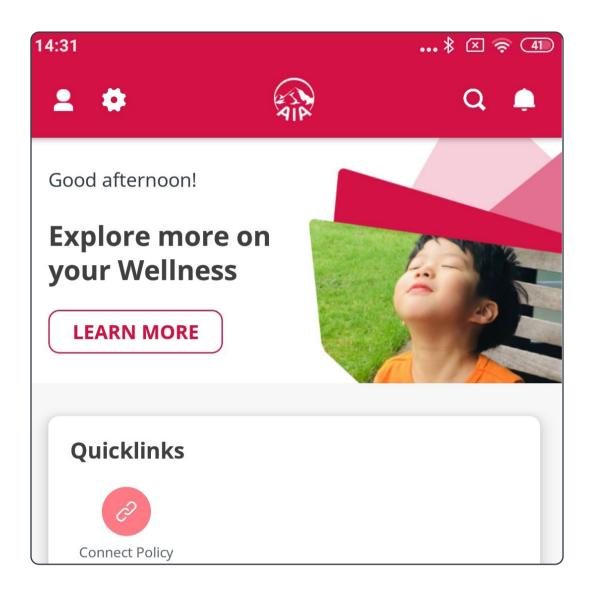
During your first login, the system will ask if you would like to link your policy. If yes, please select "Start" and go to page 17; if not, please select "Skip".



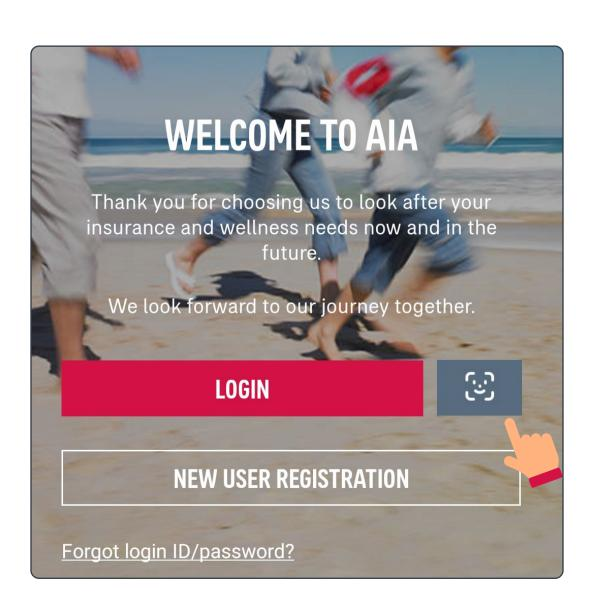
**Log in to AIA Connect** 

#### Log in to AIA Connect

After completing the previous steps, you may log in to AIA Connect.



Once Face ID or Touch ID login is activated, iPhone users may select the same login method during every login in the future.




**Log in to AIA Connect** 

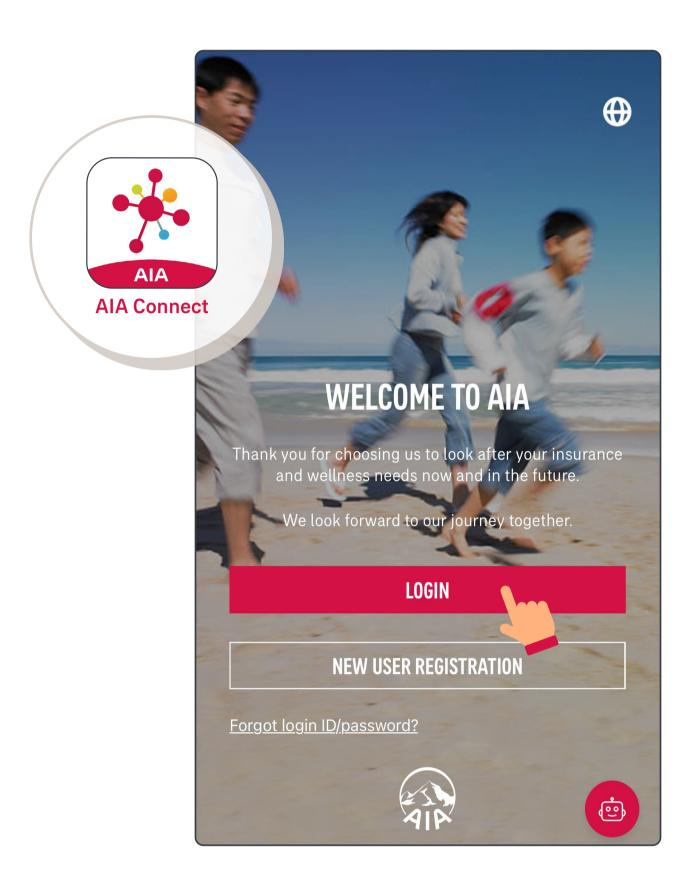
#### Log in to AIA Connect

(Cont.)

Once fingerprint login is activated, Android phone users may select the same login method during every login in the future.

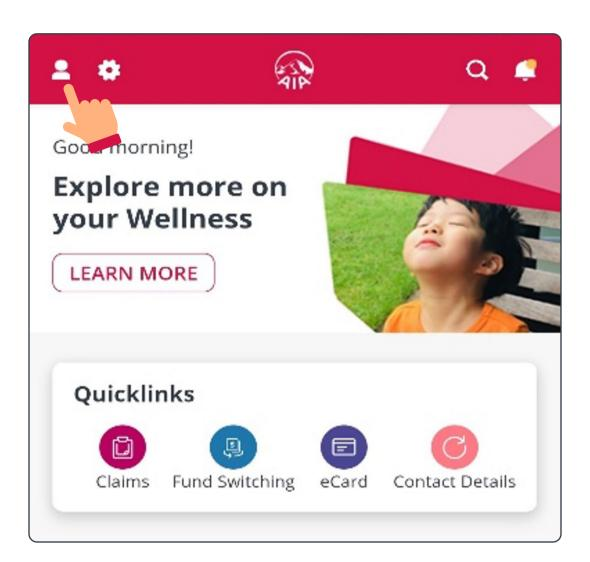


/9 Log in to AIA Connect

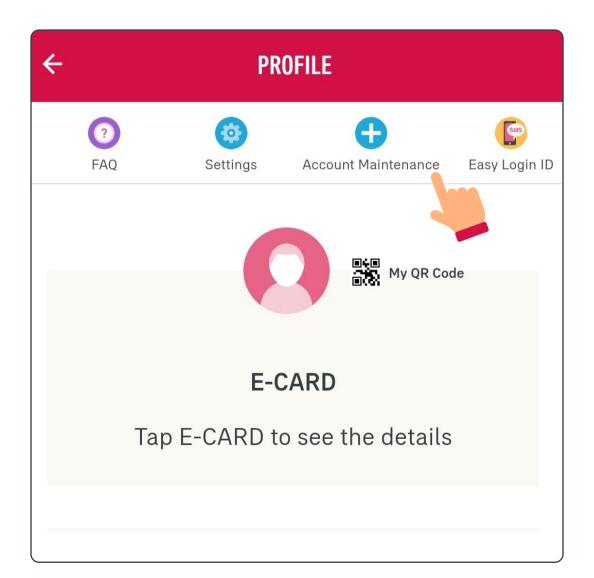


Note: Under Multi-Factor Authentication (MFA), users need to log in with the correct login ID and password, as well as the One-Time-Passcode (OTP) received via SMS/email. Mobile appusers who have enabled biometrics login can log in with their fingerprint, Face ID or Touch ID.

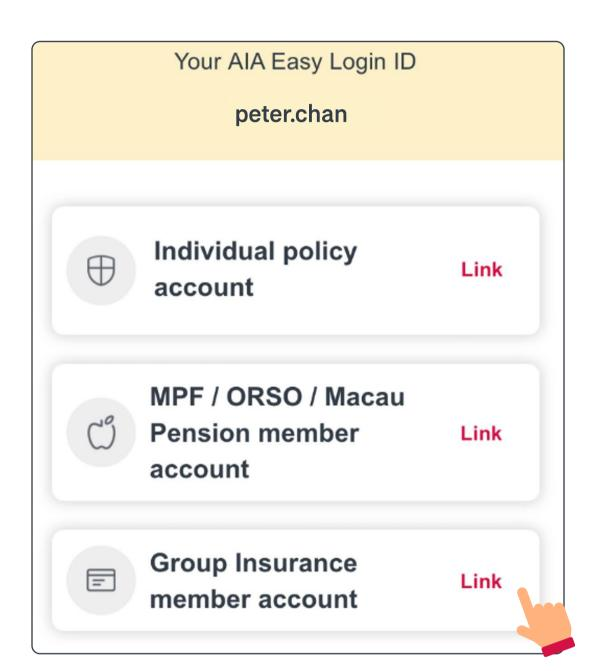
2/9 Select the "profile" icon in the top left corner



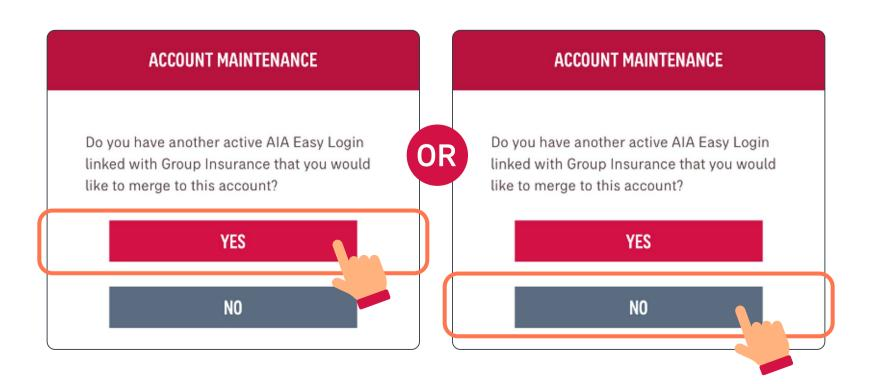
3/9 Select "Account Maintenance"



Select "Group Insurance (Employee Benefits) account"



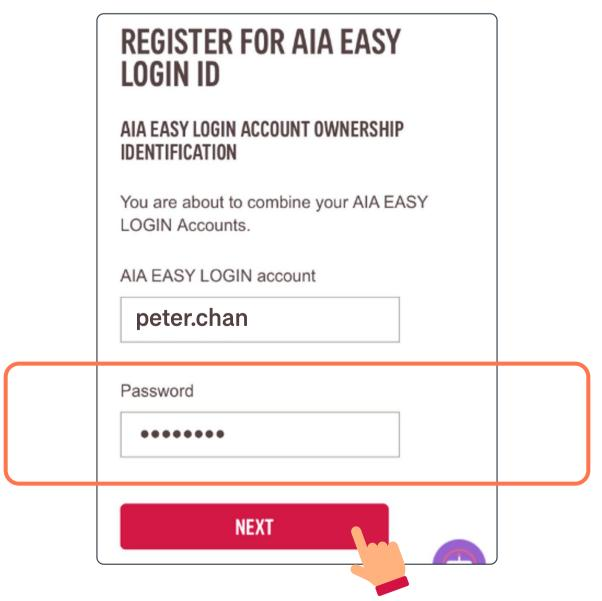
If you wish to merge your account with a group insurance member account that has already been linked to a valid Easy Login ID, select "Yes". If you wish to link a new group insurance member account, select "No" and then go to page 21.



The system may ask you to provide your personal information

VERIFICATI	ON	
We will need so from you to link	ome additional information	1
*Mandatory inp	ut.	
ID card no./ Pas	ssport no.*	
Date of birth (D	D/MM/YYYY)*	
	NEXT	

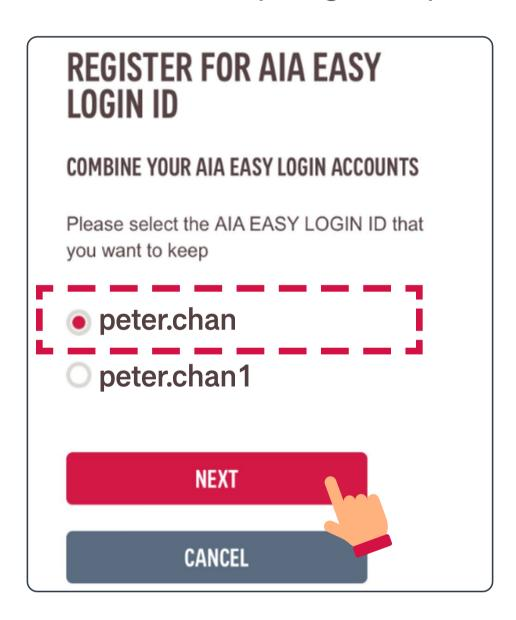
If a matching member account is found, the system will ask you if you would like to merge the two AIA Easy Login IDs. Enter the password of this account, then select "Next".

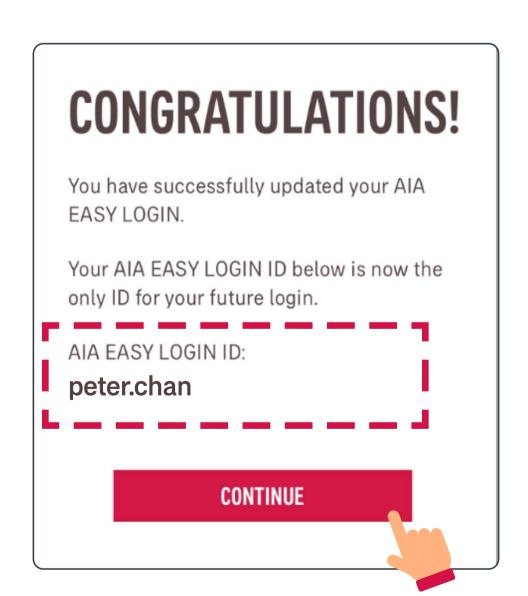




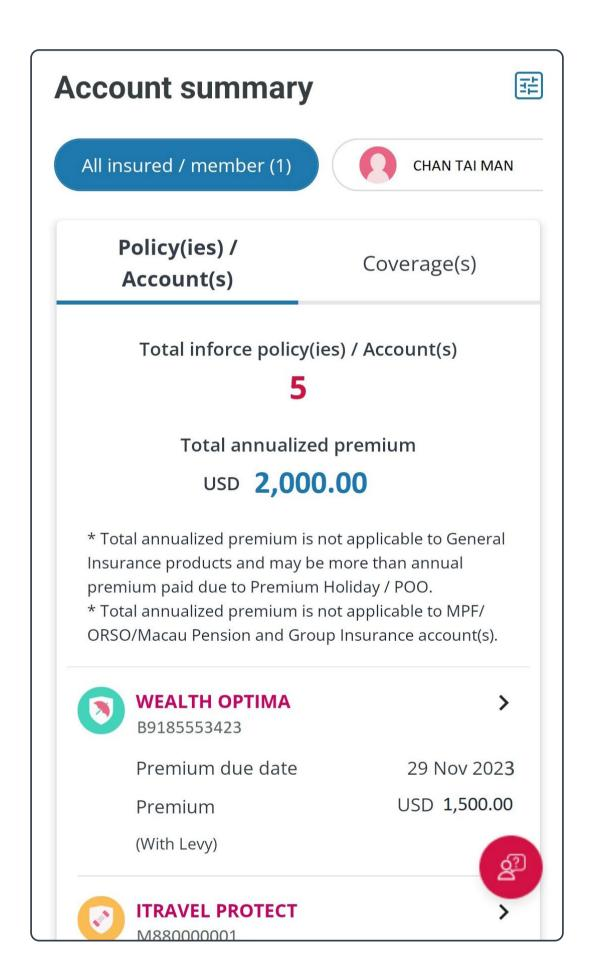
If you have an AIA Individual Policy and/or an Employee Benefits member account, you must verify each of them to link them to your AIA Connect account.

You must choose one of the two AIA Easy Login IDs for future logins. After you select "Next", you will see the AIA Easy Login ID you chose.





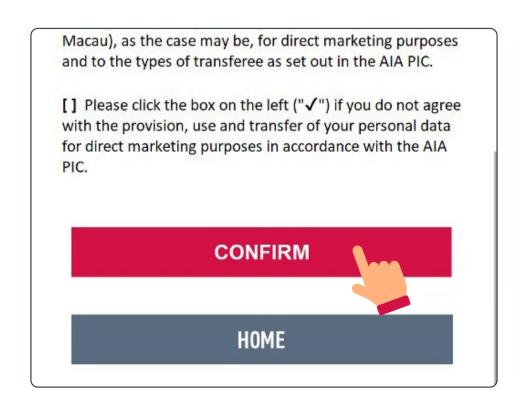
When you log in to AIA Connect again, you will be able to view all of your policies and account details under "Account" tab.




Enter your personal and member information for verification

VERIFY Y IDENTITY	
We need a few deta	ails in order to verify
your identity in gro	up insurance
*Mandatory input	
Last Name* (CHAN)	
Date of Birth* (DD / MM / YYYY)	
04 Feb 2021	
✓ MEMBER ID	POLICY NUMBER
Insured member ID* (	
10 characters	

Once the member information is found, please read and accept the terms and conditions. Then, select "confirm".

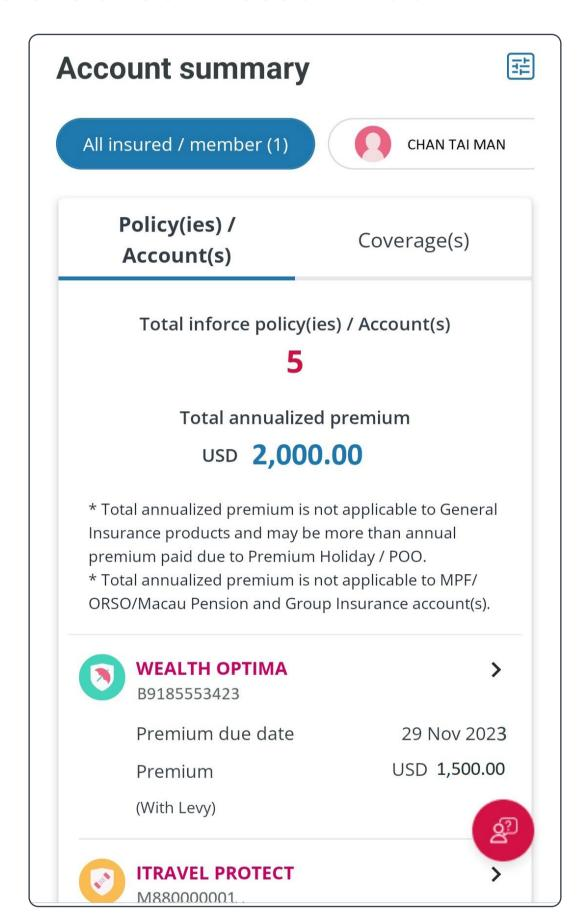


Upon verification, the system will ask you to continue\* or log in again to view and use your 19 employee benefits-related services.



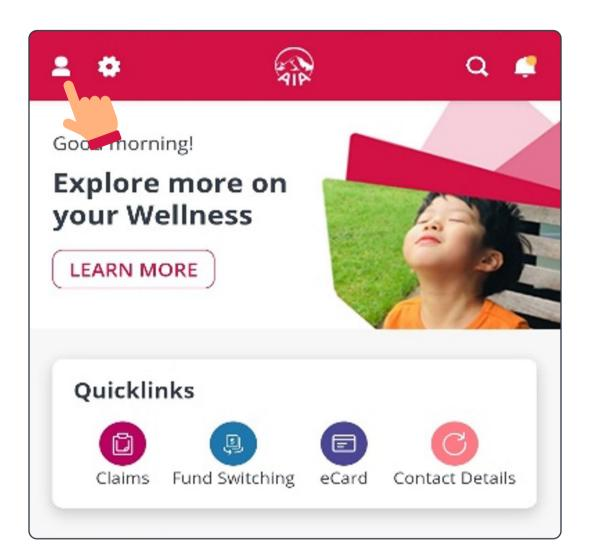
<sup>\*</sup> If your employee benefits include AIA Vitality, you can activate your membership here to start earning points and enjoy the memberexclusive offers.

When you log in to AIA Connect again, you will be able to view all of your policies and account details under "Account" tab.

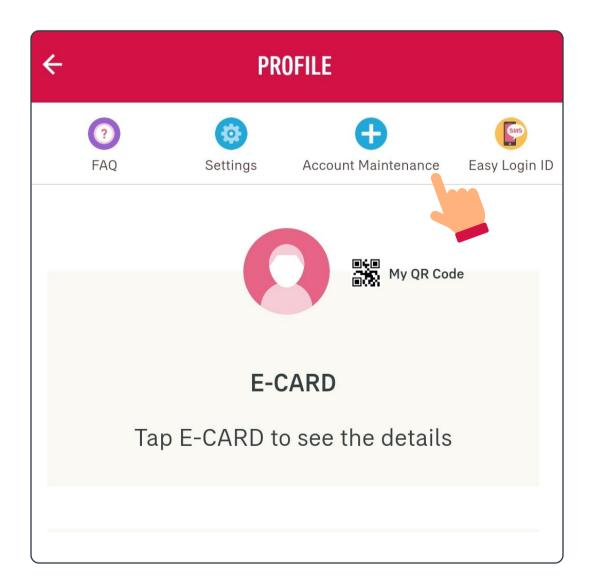


#### Unlink an account

Select the "profile" icon in the top left corner

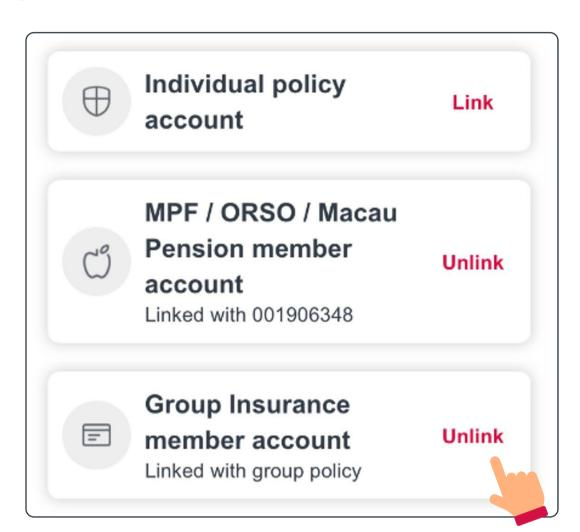


2/5 Select "Account Maintenance"

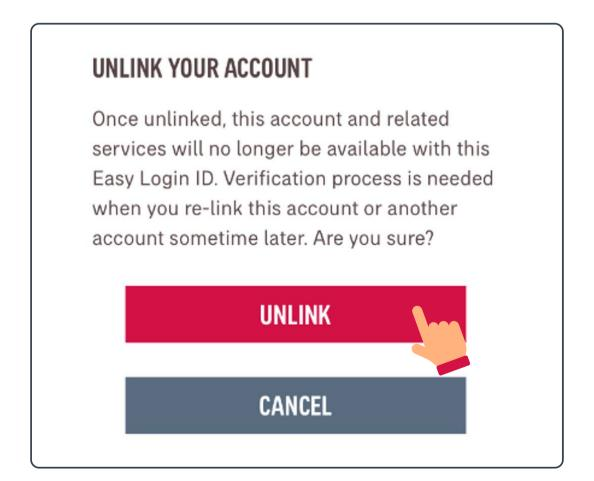


#### Unlink an account

3/5 page Select "Unlink" on the "Account Maintenance"



The system will ask you to confirm your action



#### Unlink an account

Upon confirmation and re-login, the system will 5/5 Login ID. remove the selected account from your AIA Easy

